Changes in prices of consumer market

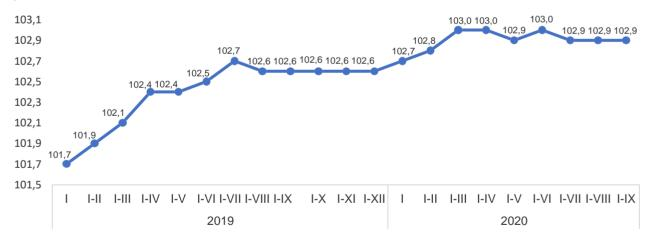
Consumer price index in January-September 2020 compared to January-September 2019 became 102.9%, including food products, beverage and tobacco products 105,2%, non-food products 101,3%, paid services provided to population 101,1%.

In September of the current year, the consumer price index was 100.1% compared to the previous month, 102.6% compared to September of the previous year.

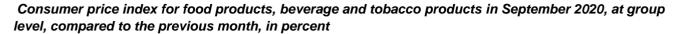
Consumer pri	ce index	, in	percent
--------------	----------	------	---------

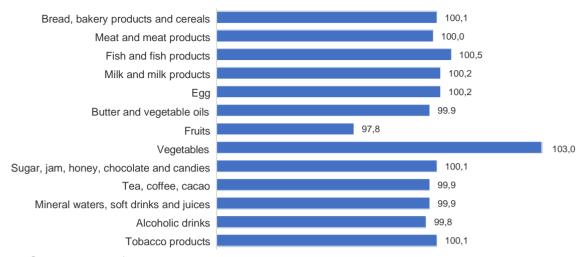
September 2020		January-September 2020	
Compared to the previous month	compared to the corresponding month of the previous year	compared to the corresponding period of the previous year	
100,1	102,6	102,9	
100,2	104,3	105,2	
100,2	103,9	104,8	
99,8	103,7	103,0	
100,1	118,4	115,8	
100,0	101,4	101,3	
100,1	101,2	101,1	
	Compared to the previous month 100,1 100,2 100,2 99,8 100,1 100,0	Compared to the to the previous month compared to the corresponding month of the previous year 100,1 102,6 100,2 104,3 100,2 103,9 99,8 103,7 100,1 118,4 100,0 101,4	

Consumer price index, in cumulative total compared to the corresponding period of the previous year, in percent



In September 2020, consumer price index for food products, beverage and tobacco products became 100.2% compared to the previous month, 104.3% compared to September of previous year.





In September of the current year compared to the previous month more increasing in prices of food products such as round rice, buckwheat, fresh and frozen fish, brinza cheese, cottage cheese, orange, banana, plum, walnut, hazelnut, cucumber, tomato, pepper, eggplant, carrot, beet, potato, onion, semolina, decreasing in prices of lemon, tangerine, apple, pear, quince, pomegranate, grape, strawberry, kiwi, cabbage, pumpkin, green bean, garlic, vodka and beer were observed. No significant changes were observed in prices of other food products.

In September 2020, consumer price index for non-food products became 100.0% compared to the previous month, 101.4% compared to September of previous year.

In September 2020, consumer price index for paid services provided to population became 100.1% compared to the previous month, 101.2% compared to September of previous year.

Əlaqə telefonu: 377-10-70 (22-55)