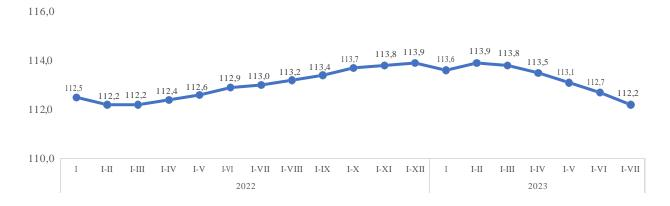
Changes in prices of consumer market

Consumer price index in January-July 2023 compared to January-July 2022 became 112,2%, including food products, beverages and tobacco products 114,3%, non-food products 111,0% and paid services provided to population 110,4%.

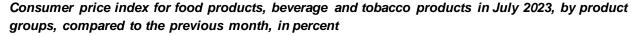
In July 2023, the consumer price index was 99,3% compared to the previous month and 109,4% compared to July of the previous year.

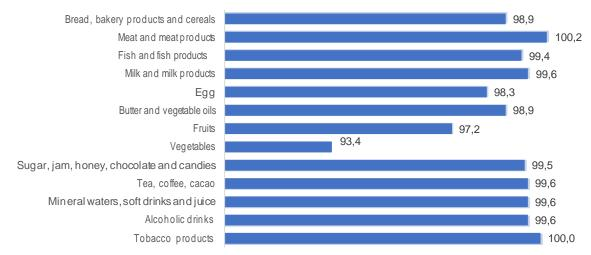
| Consumer price index, in percent | | | |
|----------------------------------|--------------------------------------|---|-------------------------------|
| | July 2023 | | January-July 2023 compared to |
| | compared to the previous month | Compared to the corresponding month of the previous year | January-July 2022 |
| Total products and services | 99,3 | 109,4 | 112,2 |
| food products, beverages and | | | |
| tobacco products | 98,5 | 109,7 | 114,3 |
| food products | 98,4 | 110,0 | 114,8 |
| alcoholic drinks | 99,6 | 102,5 | 104,2 |
| tobacco products | 100,0 | 103,6 | 104,5 |
| non-food products | 100,0 | 108,8 | 111,0 |
| paid services | 100,1 | 109,6 | 110,4 |

Consumer price index, in cumulative total compared to the corresponding period of the previous year, in percent



In July 2023, consumer price index for food products, beverages and tobacco products became 98,5% in comparison with the previous month and 109,7% in comparison with July of the previous year.





In July of the current year compared to the previous month, more decreasing was observed in prices of several food products such as bread, flour, buckwheat, waffle, fresh fish, yoghurt, milk, cheese, eggs, margarine, butter, sunflower and com oil, watermelon, melon, grape, banana, pear, plum, sweet pepper, eggplant, cucumber, tomato, green bean, onion, potato, candies, tea, mineral waters, vodka, while the increasing was mainly noticed in the prices of mutton, olive oils, cherry, apricot, cabbage, garlic, sugar beet, carrot, sugar powder. No significant changes were observed in prices of other food products.

In July 2023, consumer price index for non-food products made 100,0% compared to the previous month and 108,8% compared to July of the previous year.

In July 2023, consumer price index for paid services provided to population was 100,1% compared to the previous month and 109,6% compared to July of the previous year. In July compared to previous month, more increasing in prices of paid services provided to population was observed in the prices of international passenger transportation by air transport, intra-city passenger transportation by taxi transport and vacation tours outside the Republic. No significant changes were observed in prices of other paid services.

tel: 377-10-70 (22-55)