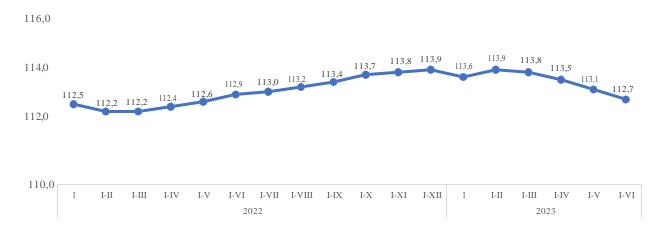
Changes in prices of consumer market

Consumer price index in January-June 2023 compared to January-June 2022 became 112,7%, including food products, beverages and tobacco products 115,1%, non-food products 114,4% and paid services provided to population 110,5%.

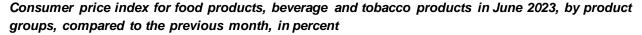
In June 2023, the consumer price index was 99,1% compared to the previous month and 110,6% compared to June of the previous year.

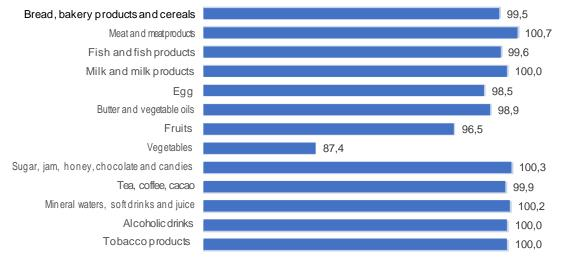
Consumer price index, in percent			
	June 2023		January-June 2023
	compared to the previous month	Compared to the corresponding month of the previous year	Compared to January-June 2022
Total products and services	99,1	110,6	112,7
food products, beverages and			
tobacco products	97,9	111,5	115,1
food products	97,8	111,9	115,6
alcoholic drinks	100,0	103,2	104,5
tobacco products	100,0	103,6	104,6
qeyri-ərzaq məhsulları	100,1	110,3	111,4
ödənişli xidmətlər	100,1	109,8	110,5

Consumer price index, in cumulative total compared to the corresponding period of the previous year, in percent



In June 2023, consumer price index for food products, beverages and tobacco products became 97,7% in comparison with the previous month and 111,5% in comparison with June of the previous year.





In June of the current year compared to the previous month, more decreasing was observed in prices of several food products such as buckwheat, bread, flour, fresh fish, sterilized unskimmed milk, eggs, margarine, butter, sunflower and corn oil, apricot, cherry, strawberry, banana, cucumber, sweet pepper, eggplant, green bean, garlic, onion, potato, carrot, lentil, while the increasing was mainly noticed in the prices of round rice, beef and mutton, sour cream, olive oil, lemon, cabbage, sugar beet, sugar and sugar powder, cola and lemonade. No significant changes were observed in prices of other food products.

In June 2023, consumer price index for non-food products made 100,1% compared to the previous month and 110,3% compared to June of the previous year. In June compared to the previous month, more increasing was observed in prices of non-food products such as bicycle, soap, shampoo, while decreasing was observed in prices of cut wood, writing paper and tablets. No significant changes were noticed in prices of other non-food products.

In June 2023, consumer price index for paid services provided to population was 100,1% compared to the previous month and 109,8% compared to June of the previous year. In June compared to previous month, more increasing in prices of paid services provided to population was observed in the prices of intra-city passenger transportation by taxi transport and changing engine oil of cars, while decreasing was in the prices of vacation tours outside the Republic. No significant changes were observed in prices of other paid services.

tel: 377-10-70 (22-55)