Changes in prices of consumer market

.

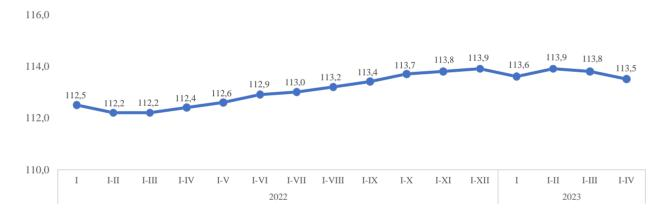
.

Consumer price index in January-April 2023 compared to January-April 2022 became 113,5%, including food products, beverages and tobacco products 116,6%, non-food products 111,8% and paid services provided to population 110,7%.

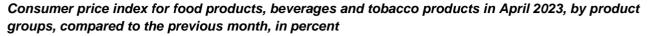
In April 2023, the consumer price index was 100,3% compared to the previous month, 112,8% compared to April of the previous year.

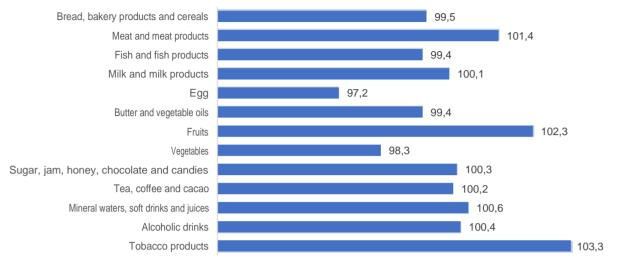
April 2023		January-April 2023
Compared to previous month	Compared to relevant month of last year	Compared to January-April 2022
100,3	112,8	113,5
100,3	115,1	116,6
100,2	115,5	117,2
100,4	104,7	105,1
103,3	106,8	104,3
100,3	111,3	111,8
100,4	110,7	110,7
	Compared to previous month 100,3 100,2 100,4 103,3 100,3	Compared to previous Compared to relevant month of last year 100,3 112,8 100,3 115,1 100,2 115,5 100,4 104,7 103,3 106,8 100,3 111,3

Consumer price index, in cumulative total compared to the corresponding period of the previous year, in percent



In April 2023, consumer price index for food products, beverages and tobacco products became 100,3% in comparison with the previous month, 115,1% compared to April of last year.





In April of the current year compared to the previous month, more increasing was observed in prices of several food products such as rice, waffle, cookie, beef and mutton, yogurt, sour cream, cheese, olive oil, tangerine, orange, apple, pumpkin, carrot, onion, sugar, candies, tea, mineral waters, beer, tobacco products, while the decreasing was mainly noticed in the prices of bread, flour, buckwheat, fresh fish, egg, margarine, butter, sunflower and corn oils, banana, cabbage, cucumber, beet, potato, lentil. No significant changes were observed in prices of other food products

In April 2023, consumer price index for non-food products made 100,3% compared to the previous month, 111,3% compared to April of the previous year. In April, in comparison with the previous month, more increasing was observed in prices of non-food products such as oil paint, furniture, household appliances, spare parts for passenger cars while decreasing was observed in prices of cut wood, mobile phones and writing papers. No significant changes were noticed in prices of other non-food products.

In April 2023, consumer price index for paid services provided to population was 100,4% compared to the previous month, 110,7% compared to April of the previous year. In April compared to previous month, more increasing in prices of paid services provided to population was observed in the prices of the rental fees of apartments, dental, barber, cosmetology, public catering and international passenger transportation services. No significant changes were observed in prices of other paid services.

Əlaqə telefonu: 377-10-70 (22-55)