## Changes in prices of consumer market

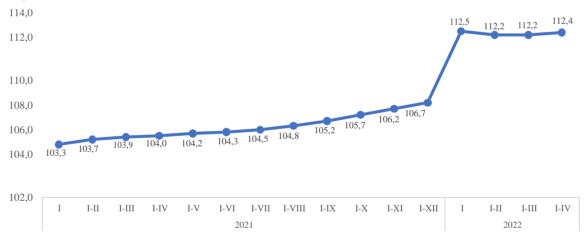
Consumer price index in January-April 2022 compared to January-April 2021 became 112,4%, including food products, beverages and tobacco products 117,4%, non-food products 106,4% and paid services provided to population 110,2%

In April of the current year, the consumer price index was 101,0% compared with the previous month and 113,0% compared with the April of the previous year.

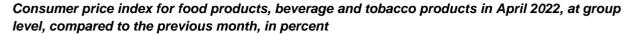
Consumer price index, in percent

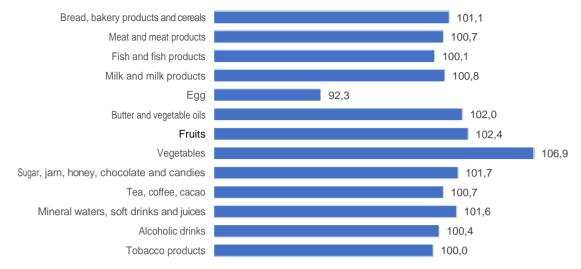
	April 2022		January-April 2022
	Compared to the previous month	Compared to the corresponding month of the previous year	compared to the previous year
Total products and services	101,0	113,0	112,4
food products, beverages and tobacco products	101,7	118,4	117,4
food products	101,8	119,1	117,9
alcoholic drinks	100,4	106,0	105,4
tobacco products	100,0	103,4	108,2
non-food products	100,6	107,1	106,4
paid services	100,4	110,2	110,2

## Consumer price index, in cumulative total compared to the corresponding period of the previous year, in percent



In April 2022, consumer price index for food products, beverages and tobacco products became 101,7% compared with the previous month, 118,4% compared with April of the previous year.





In April of the current year compared to the previous month, more increasing was observed in prices of food products such as waffle, biscuit, flour, macaroni products, rice, chicken meat, sausage products, frozen fish, sweetened condensed milk, cheese, yoghurt, table margarine, sunflower and corn oil, quince, pomegranate, tangerine, apple, pear, onion, potato, pepper, sugar and sugar powder, candies, tea, coffee and cocoa, coke, fruit juice, mineral waters, vodka while the decreasing was mainly noticed in the prices of egg, nut, hazelnut, cucumber, cabbage and beet. No significant changes were observed in prices of other food products.

In April 2022, consumer price index for non-food products reached 100,6% compared to the previous month, 107,1% compared to April of the previous year. In April of the current year, compared with the previous month, more increasing was observed in prices of non-food products such as clothes and shoes, construction materials, refrigerators, air conditioners, spare parts for cars, soaps, shampoos and writing papers. No significant changes were noticed in prices of other non-food products.

In April 2022, consumer price index for paid services provided to population was 100,4% compared to the previous month, 110,2% compared to April of the previous year. In April of the current year compared to previous month, more increasing in prices of paid services provided to population was observed in the prices of repair of clothes, shoes, furniture and cars, dental, public catering, hairdressing and cosmetology services while the decreasing was mainly noticed in the prices of international passenger transportation services by air transport. No significant changes were observed in prices of other paid services.

Tel: 377-10-70 (22-55)